


# GLOBAL STANDARD COOLER COOL-Line AR



# GLOBAL STANDARD Cool-Line AR

## RUGGED ENVIRONMENT COOLING SYSTEMS

#### **PRODUCT INFORMATION**

AKG CooL-Line is a standard line of products from the market leader in high performance aluminum cooling systems. AKG is best known for its world-wide presence, German engineering and extremely reliable product quality on the one hand and very competitive prices on the other hand.

The CooL-Line type series consist of different models for mobile and stationary applications and are available through our global specialist dealer network. This line of products embraces all-purpose complete cooling systems that comply with European or American Standards, is suited for normal or rugged environmental operating conditions, is powered by AC-, DC- or hydraulic-motor-driven fans and is also available with noise-optimized models.

All of AKG's solutions have been developed with state-of-theart technology, produced in compliance with the highest quality standards and are comprehensively tested in the company's own research and test facility.

#### FEATURES OF THE AR/ARL SERIES

- The coolers are equipped with anti-clogging fins
- High-Performance cooling assemblies
- AC-motor powered fan
- The heat is transferred from the medium to be cooled to the ambient air
- Cooler can be universally used in hydraulic oil, transmission oil, engine oil, lubricating oil and coolant circuits
- For the cooling of mineral oil, synthetic oil, biological oil as well as of HFA, HFB, HFC and HFD liquids and water with at least 50 per cent of antifreeze and anticorrosive additives (other media available)
- Can be exposed to operating pressures of up to 26 bar or 17 bar, depending on model

#### BENEFITS

- Especially suited for rugged environments. Fin system prevents clogging and is easy to clean
- Highly flexible complete, ready-to-use cooling packages
- Compact and robust design, field-tested during many years of use in rugged real life conditions
- Largest and most comprehensive series of industrial coolers
- Best heat transfer results per given cooler size due to comprehensive research and development
- Highest quality due to professional engineering and inhouse manufacturing
- Available from stock or at short notice
- As a standard, equipped with AKG's patented double-life hollow sections designed to increase cooler service life
- Noise-optimized models available (low-noise series)

#### **AR/ARL-SERIES FEATURES/BENEFITS**

New AR rugged series coolers with non-louvered fin design provides the best HEAT TRANSFER per given cooler size in the industry.

- New AR rugged series coolers offer increased performance with lower pressure drop than current same size AKG THERMAL SYSTEMS ACD SERIES COOLERS.
- New ARL low noise series coolers offer slower fan speeds for reduced noise level & lower fan HP requirements.
- New AR/ARL rugged series coolers have proprietary R & D designed, engineered and tested internal and external fins unique to AKG THERMAL SYSTEM coolers.
- All AR/ARL series coolers are available with internal pressure BYPASS option.
- New AR/ARL rugged series coolers offer the largest, most comprehensive cooler size ranges with competitive pricing and deliveries from stock.

#### PATENTED FLEXIBLE AKG HOLLOW PROFILE




CooL-Line uses patented AKG hollow profiles to reduce local peak strains. This way the strength of heat exchangers is significantly increased and their service life time considerably prolonged.

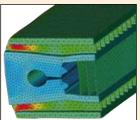
#### AKG HOLLOW PROFILE FEATURES:

- Reduced Strain: Strength calculations show that when using AKG

hollow profiles maximum strain is reduced by a factor of 2

- Prolonged Service Life Time: Extensive rig tests have shown that service life time increases by a factor ranging from 3 to 5

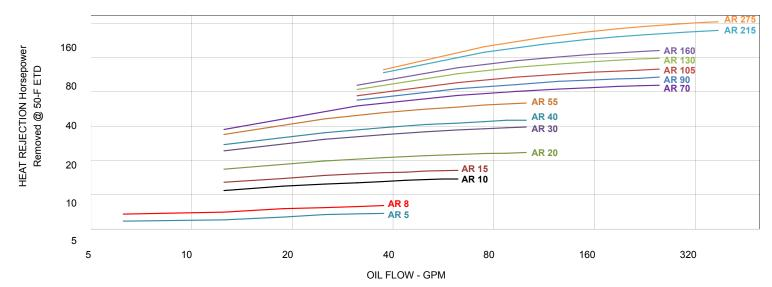




with standard profile

with hollow profile

## STANDARD MODELS PERFORMANCE DATA (AR-SERIES)

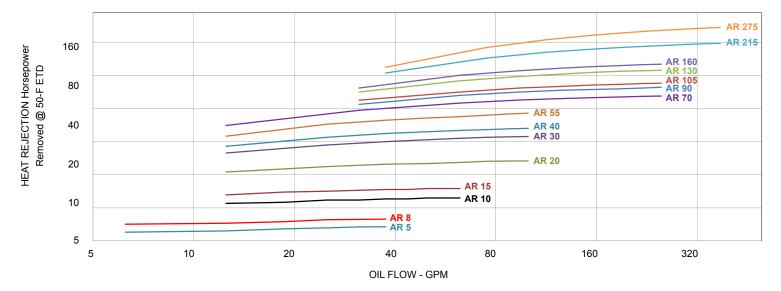




Specifications:	
Maximum Working Pressure (AR5 through AR130)	377 PSI
Maximum Working Pressure (AR160 through AR275)	250 PSI
Maximum Working Temperature	250 °F

Materials:	
Cooler	Aluminum
Shroud	Power Painted Steel
Fan Guard	Zinc Plated Steel
Fan Blade	Polypropylene Blades Aluminum Hub
Mounting Brackets	Powder Painted Steel

## LOW NOISE MODELS PERFORMANCE DATA (ARL-SERIES)



A CooL-Line Selection Software, which is available free of charge will guide you through the cooler model selection process in simple steps and will recommend the optimal AKG cooling package for your application: www.akgts.com

## GLOBAL STANDARD Cool-Line AR R

### **AR/ARL SERIES TECHNICAL DATA**

Model Size	HP R		Motor Frame		Motor Frame		Voltage (3 Phase) Hz				Voltage (3 Phase) Hz		Full Load Amps 230 V		Approx. Noise Level (dB(A), 1m)		Working Pressure	Approx. Shipping Weight
	AR	ARL	AR	ARL	AR	ARL			AR	ARL	(psi)	(lbš)						
AR/ARL5	1/3 3425	1/4 1700	IEC 63	IEC 63	230/460 200/400	60 50	1.1	1.0	77	65	377	37						
AR/ARL8	1/3 3425	1/4 1700	IEC 63	IEC 63	230/460 200/400	60 50	1.1	1.0	77	65	377	43						
AR/ARL10	1/2 3425	1/3 1700	IEC 71	IEC 71	230/460 200/400	60 50	1.6	1.4	81	69	377	46						
AR/ARL15	1/2 3425	1/3 1700	IEC 71	IEC 71	230/460 200/400	60 50	1.6	1.4	86	73	377	57						
AR/ARL20	1/2 1700	1/3 1140	IEC 71	IEC 80	230/460 200/400	60 50	1.8	1.3	83	74	377	67						
AR/ARL30	1 1725	1/2 1140	NEMA 56C	NEMA 56C	208-230/460	60*	3.8	2.4	86	75	377	137						
AR/ARL40	1 1725	1/2 1140	NEMA 56C	NEMA 56C	208-230/460	60*	3.8	2.4	88	79	377	169						
AR/ARL55	2 1725	3/4 1140	NEMA 56C	NEMA 56C	208-230/460	60*	6.2	3	92	83	377	205						
AR/ARL70	2 1725	3/4 1140	NEMA 56C	NEMA 56C	208-230/460	60*	6.2	3	92	83	377	240						
AR/ARL90	3 1725	1 1140	NEMA 56C	NEMA 56C	208-230/460	60*	8.6	4	94	85	377	277						
AR/ARL105	3 1725	1 1140	NEMA 56C	NEMA 56C	208-230/460	60*	8.6	4	95	86	377	290						
AR/ARL130	5 1740	1.5 1140	NEMA 184TC	NEMA 184TC	208-230/460	60*	13.2	5.7	97	88	377	414						
AR/ARL160	7.5 1740	2 1140	NEMA 213TC	NEMA 213TC	208-230/460	60*	19.6	7.4	98	89	250	560						
AR/ARL215	10 1740	5 1140	NEMA 215TC	NEMA 213TC	208-230/460	60*	26	17.6	101	92	250	640						
AR/ARL275	10 1740	5 1140	NEMA 215TC	NEMA 213TC	208-230/460	60*	26	17,6	101	92	250	710						

Electric Motors are TEFC and are not thermally protected.

Actual rating may vary with motor brand. Check motor nameplate for actual rating.

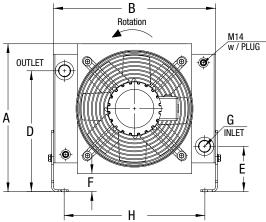
Motor RPM is reduced by 1/6 for 50 Hz service. \* - 3 Phase motors available in 50 Hz.

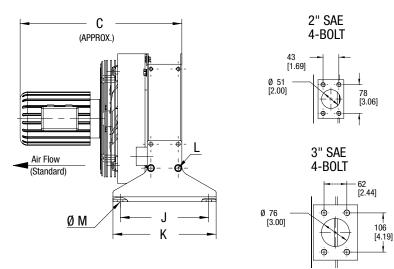
## **AR/ARL SERIES DIMENSIONS**

Model Size		В	C (Approx.)	D	Е	F	G	Н	J	K	L	М
AR/ARL5	13.74	13.78	12.56	11.38	4.37	1.97	#12 SAE 1 1/16-12 UN-2B	11.93	7.09	8.66	M6-1 X12MM	Ø 0.55
AR/ARL8	14.25	13.78	13.27	11.85	4.84	2.48	#12 SAE 1 1/16-12 UN-2B	11.93	7.09	8.66	Bolt (4 PL)	Ø 0.55
AR/ARL10	15.91	15.75	14.50	12.54	4.87	1.50	#16 SAE 1 5/16-12 UN-2B	13.86				Ø 0.55
AR/ARL15	15.91	16.54	16.00	12.15	5.26	1.50	#16 SAE 1 5/16-12 UN-2B	14.65	7.09	8.66	M8-1.25 X16MM	Ø 0.55
AR/ARL20	19.6	21.65	15.50	16.24	4.87	1.50	#20 SAE 1 5/8-12 UN-2B	19.76	7.09	0.00	Bolt (4 PL)	Ø 0.55
AR/ARL30	24.03	25.59	16.75	20.63	4.88	1.50	#20 SAE 1 5/8-12 UN-2B	23.70				Ø 0.55
AR/ARL40	24.03	26.38	18.00	17.68	7.84	1.50	#20 SAE 1 5/8-12 UN-2B	24.49	10.24	11.81	M10-1.5	Ø 0.55
AR/ARL55	25.89	30.31	19.50	19.50	7.84	1.50	#20 SAE 1 5/8-12 UN-2B	28.32	10.24	11.81	X20MM Bolt (8 PL)	Ø 0.55
AR/ARL70	30.19	36.22	21.80	23.00	10.69	1.50		34.22	21.10	22.64	2011 (0 1 2)	Ø 0.55
AR/ARL90	30.19	37.01	23.30	21.00	10.69	1.50	2" SAE	35.01	21.10	22.64		Ø 0.55
AR/ARL105	33.26	38.98	23.40	24.07	10.69	1.50	4-Bolt FLANGE	36.98	21.10	22.64	M12-1.75	Ø 0.55
AR/ARL130	37.56	40.94	25.10	29.27	9.80	1.50		39.06	21.10	22.64	X25MM	Ø 0.55
AR/ARL160	38.40	43.62	29.50	31.27	9.94	2.00		40.17	14.72	17.72	Bolt (8 PL)	Ø 0.75
AR/ARL215	46.96	49.49	30.80	36.03	12.73	2.00	3" SAE	48.22	15.70	18.70		Ø 0.75
AR/ARL275	59.76	53.68	30.70	43.62	17.56	2.00	4-Bolt FLANGE	50.34	17.67	20.67	3/4-10 x 1.75 Bolt (8 PL)	Ø 0.75

All data based at nominal speed

### COOLER DIMENSIONS A/ARL





## SELECTION PROCEDURES

The performance curves are based on the following: - 50 SUS Oil

- 50 °F Entering Temperature Difference (ETD)

If your application conditions are different, use the following selection procedure:

#### STEP 1. DETERMINE THE HEAT LOAD

In most cases you can use 1/3 of the input horsepower. Example: 30 HP Power Unit = 10 HP Heat Load

#### STEP 2. DETERMINE THE ACTUAL ETD DESIRED

Entering OIL Temperature - Entering AIR Temperature = ETD The entering oil temperature is the highest desired oil temperature. The entering air temperature is the highest anticipated ambient air temperature,


plus any pre-heating of the air prior to its entering the cooler.

## **BTU/HR FOR SELECTION**

Horsepower	50	Horsepower For
X - Heat Load	= Desired ETD	Use With Selection Chart

## STEP 4. SELECT THE MODEL FROM THE

Read up from the GPM to the required heat rejection. Select any model on, or above this point.



## ORDERING INFORMATION

Heat Exchanger, 90 HP; Suction Fan, 3 Phase; 60PSI Internal Bypass

AR90-3-BP60





AKG Thermal Systems, Inc. 809 Mattress factory Road P.O. Box 189 Mebane, NC 27302-0189 USA Tel: +1 919-563-48-71 Fax: +1 919-563-49-17 E-Mail: sales@akgts.com Internet: www.akgts.com

## AKG – A STRONG GLOBALLY INTEGRATED GROUP OF COMPANIES

AKG is a globally leading supplier of highperformance coolers and heat exchangers as well as customised system solutions, that comply with the highest quality standards.

On a world-wide scale, 2,800 employees work at 12 manufacturing facilities located in Germany, France, United Kingdom, Latvia, the U.S.A., China and India. Together with a number of additional oversea sales companies they are on duty around the clock. The longstanding and competent partnership with global OEM customers from 22 lines of business such as construction machinery, compressedair systems, agricultural and forestry machines, vehicle construction and many other fields of application give fresh and innovative impetus to the mobile and industrial standard type series.

AKG operates one of the world's largest research, development, measurement and validation centres for cooling solutions and customised applications.

For 90 years AKG's heat exchangers have stood for innovative solutions as well as highest engineering and manufacturing competence.

#### Your AKG-Partner

Aluminum Coolers – Made by AKG DIN EN ISO 9001 : 2000